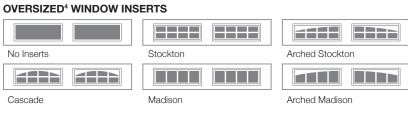
5216 STAMPED CARRIAGE HOUSE SHORT

COLORS1




ACCENTS WOODTONES¹






GLASS



DESIGNER GLASS

Spade

Barcelona 1



Wrought Iron

Barcelona 2



Clavos

GOOD / BETTER / **BEST**



Specifications

-	
Panel Style	Stamped Carriage House
Section Construction	2in. Thick - 2-Sided Steel
Section Material	27 ² Ga. Steel
Insulation Type	Polyurethane



1 Refer to your local C.H.I. Dealer for exact color and woodtones match. 2 Lower steel gauge [ga.] number indicates stronger steel. 3 Model number indicates window style 4 Long [40.5in. \times 12.75in.] windows will be substituted in doors with windows in 18in.

Your Local Garage Door Professional