5983 STAMPED CARRIAGE HOUSE LONG

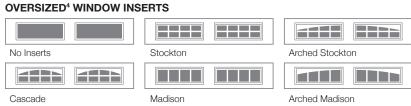
GOOD / **BETTER** / BEST

COLORS¹




ACCENTS WOODTONES¹






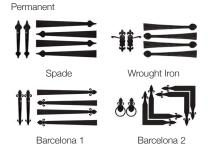
GLASS

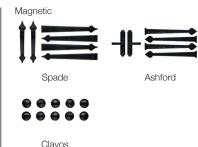


DESIGNER GLASS



EXTERIOR HARDWARE





Specifications

opoomoduono	
Panel Style	Stamped Carriage House
Section Construction	2in. Thick - 2-Sided Steel
Section Material	27 ² Ga. Steel
Insulation Type	Polystyrene

R-value / Thermal Performance	R-9.65
Powder Coating ¹	188 colors
Window Style ³	Oversized4 [42in. x 15in.]
Glass	Insulated and Non-Insulated
Wind Load	Non-Impact and Impact Rated
Warranty	Limited Lifetime on Sections 3 Years on Springs 6 Years on Hardware

1 Refer to your local C.H.I. Dealer for exact color and woodtones match. 2 Lower steel gauge [ga.] number indicates stronger steel. 3 Model number indicates window style. 4 Long [40.5in. \times 12.75in.] windows will be substituted in doors with windows in 18in.

Your Local Garage Door Professional